Midterm 3: Gradescope PortionIverson CH320M/328MThursday, Nov. 19Be sure to include (1) your name, (2) your UT EID, and (3) your signature on each uploaded page

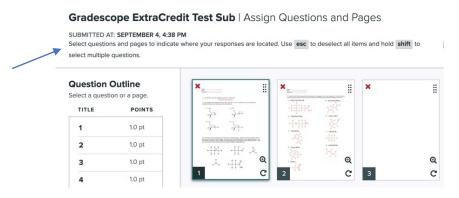
For the Gradescope portion of both weekly homework and midterm exams, you will be required to write answers to all questions, either on paper or using an electronic tablet (e.g. an iPad) and upload them to the appropriate grade scope assignment.

This is the Gradescope portion of your Midterm Exam 3. For this assignment, solve the problems on a separate sheet, and then only upload clearly labeled answers. Failure to clearly indicate the correct answer, providing multiple answers, mislabeling of problems, uploading answers in horizontal orientation, or not assigning problems to pages will result in the loss of points, so please, do this correctly!

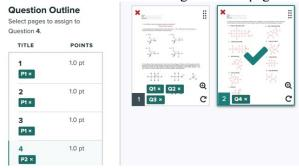
You must include your name, UT EID, and signature on each page you upload.

After answering all questions on a blank sheet and properly numbering answers, upload your work under the appropriate assignment on Gradescope.

After you upload, **you must assign where each question is on the page(s) you uploaded** so we can grade it. Note that assigning questions to specific pages in your upload does not affect your submission time: the assignment is turned in once you have uploaded the assignment and reached the Gradescope webpage below. This means you have no reason to not spend a minute or so and tell us where answers are within your submission pages. *Failure to do this will result in losing points on the assignment*. Note the blue arrow pointing out instructions.



In the picture below, you can see that questions 1-3 were assigned to page 1, and question 4 was assigned to page 2. You are required to assign all question numbers in the 'Question Outline' to the pages you uploaded, so that we always grade what you want us to grade for each question. If a question is answered on multiple pages, assign that question to all relevant pages! If the images are not rotated to be upright in your submission, please rotate them using the arrow shown on the bottom right of each page.



An example showing what a Gradescope submission could look like is below:

- Name
- UT EID
- Signature
- Properly numbered answers on a blank page, no need to copy the question
- Uploaded in vertical direction

Name: Student McStudent pants UTEID: abo 123 Fident Signature : Weekly HW#1 Gradescope Assignment: Portion 1. Where are the electrons? If you make a mistake, clearly erase/scribble it out and note what you want to 2A. 13 be graded. AB. 4 3C. No dipole 3B. 3A. CH3 CH2 CH CHCH3 4A. Feel free to box answers/ add lines to clearly separate your answers #3 H H Н H 5. GA. TCZP-CZP 6 B. 07 5p3-H15

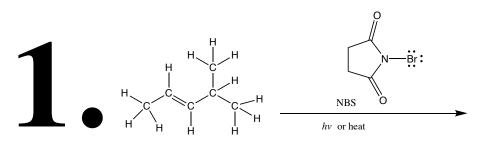
The Midterm 3: Gradescope Portion is worth a total of 143 points.

Questions 1 is a mechanism questions and worth 28 points.

1. Complete the following allylic halogenation mechanism. Be sure to show arrows to indicate movement of all electrons, draw all electrons, all formal charges, and all the products for each step. Remember, I said all the products for each step. YOU ONLY NEED TO DRAW ONE STEREOISOMER OF A CHIRAL INTERMEDIATE OR PRODUCT (using wedges and dashes as appropriate) IF A NEW CHIRAL CENTER IS CREATED IN AN INTERMEDIATE OR PRODUCT, MARK IT WITH AN ASTERISK AND LABEL THE MOLECULE AS "RACEMIC" IF APPROPRIATE.

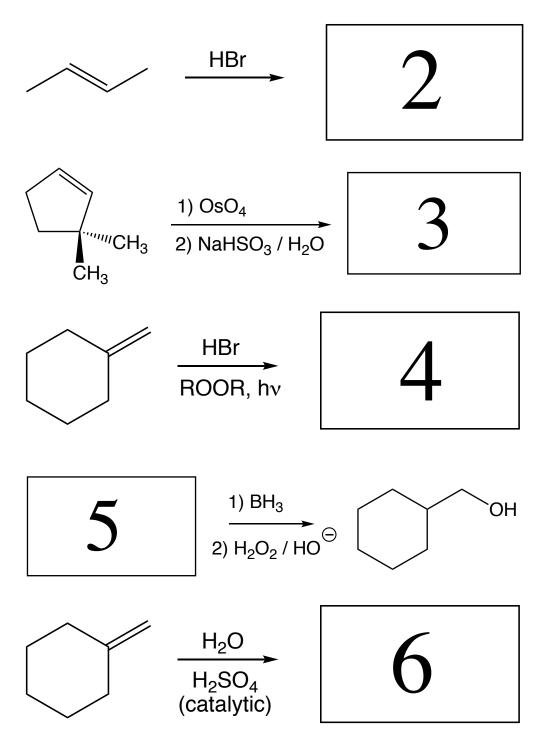
Note the following instructions that are unique to this mechanism:

- We want to see the three different types of steps involved in radical chain mechanisms: (1) initiation, (2) propagation, and (3) termination but you only need to draw one of the three possible examples of termination.
- If you create a resonance stabilized intermediate, you need to draw all relevant resonance contributing structures. You do not need to use arrows to show how one contributing structure becomes the other *only use arrows to show how one of the contributing structure reacts to give the product.*



Draw the complete reaction mechanism for this reaction.

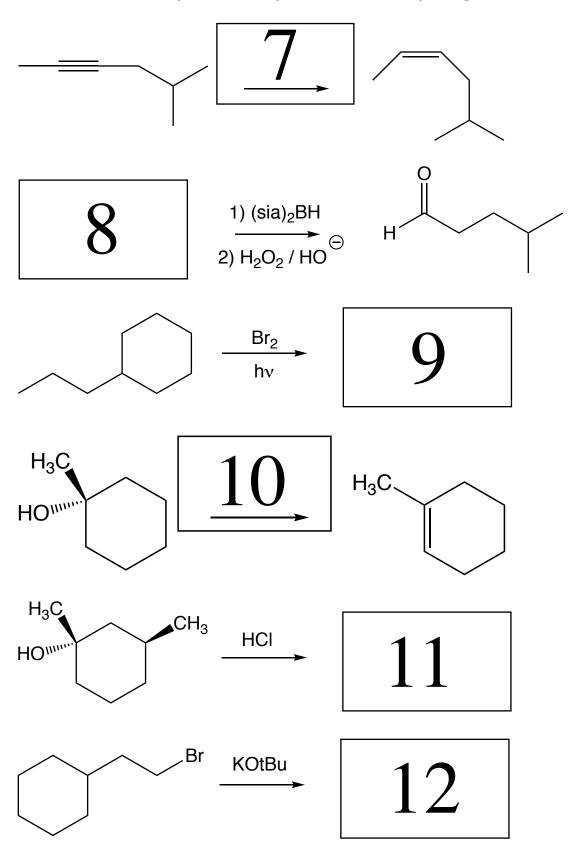
Questions 2 – 19 are worth 75 points total. For the following reactions, fill in the box with the predominant starting materials, product(s), or reagent(s) necessary to complete the following reactions. You must indicate stereochemistry with wedges and dashes. You must draw all stereoisomers produced as predominant products and write "racemic" under the structures when appropriate.



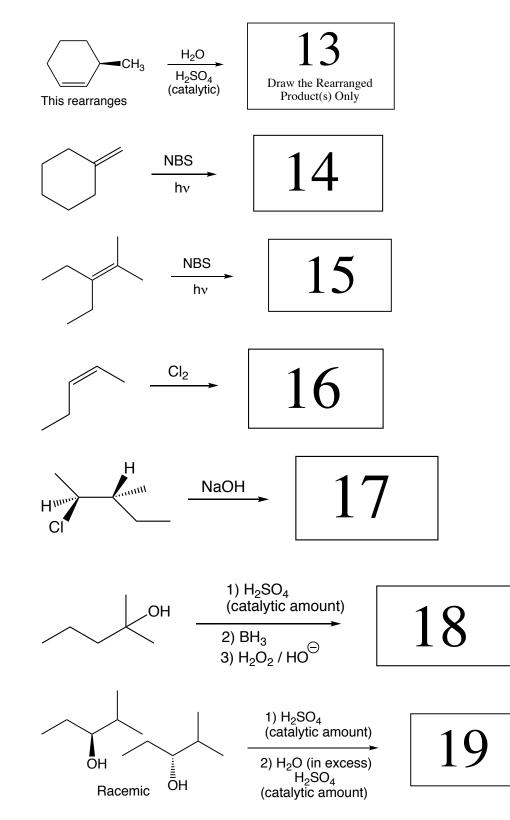
Midterm 3: Gradescope Portion

Iverson CH320M/328M

Be sure to include (1) your name, (2) your UT EID, and (3) your signature on each uploaded page



These next ones might take you some more time to think through all of the details (The same directions for the problems **2-12** still apply).



Questions 20 - 23 are are synthesis questions worth a total of 40 points.

You need to show how the starting material can be converted into the product(s) shown. You may use any reactions we have learned provided that the product(s) you draw for each step is/are the predominant one(s). Show all the reagents you need. Show each molecule synthesized along the way and be sure to pay attention to the regiochemistry and stereochemistry preferences for each reaction. You **must draw all stereoisomers formed, and use wedges and dashes to indicate chirality** at each chiral center. **Write 'racemic'** when appropriate. **All the carbons of the product must come from carbons of the starting materials.**

